
Chapter 14: File System Implementation



Chapter 14: File System Implementation

- File-System Structure
- File-System Operations
- Directory Implementation
- Allocation Methods
- Free-Space Management
- Efficiency and Performance
- Recovery
- Example: WAFL File System





Objectives

- Describe the details of implementing local file systems and directory structures
- Discuss block allocation and free-block algorithms and trade-offs
- Explore file system efficiency and performance issues
- Look at recovery from file system failures
- Describe the WAFL file system as a concrete example





File-System Structure

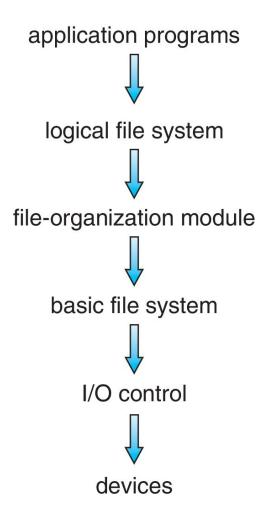
File structure

- Logical storage unit
- Collection of related information
- File system resides on secondary storage (disks)
 - Provided user interface to storage, mapping logical to physical
 - Provides efficient and convenient access to disk by allowing data to be stored, located retrieved easily
- Disk provides in-place rewrite and random access
 - I/O transfers performed in blocks of sectors (usually 512 bytes)
- File control block (FCB) storage structure consisting of information about a file
- Device driver controls the physical device
- File system organized into layers





Layered File System





Operating System Concepts – 10th Edition



Device drivers manage I/O devices at the I/O control layer

- Given commands like "read drive1, cylinder 72, track 2, sector 10, into memory location 1060" outputs low-level hardware specific commands to hardware controller
- Basic file system given command like "retrieve block 123" translates to device driver
- Also manages memory buffers and caches (allocation, freeing, replacement)
 - Buffers hold data in transit
 - Caches hold frequently used data
 - File organization module understands files, logical address, and physical blocks
 - Translates logical block # to physical block #
 - Manages free space, disk allocation





Logical file system manages metadata information

- Translates file name into file number, file handle, location by maintaining file control blocks (inodes in UNIX)
- Directory management
- Protection
- Layering useful for reducing complexity and redundancy, but adds overhead and can decrease performanceTranslates file name into file number, file handle, location by maintaining file control blocks (inodes in UNIX)
 - Logical layers can be implemented by any coding method according to OS designer





File System Layers (Cont.)

- Many file systems, sometimes many within an operating system
 - Each with its own format (CD-ROM is ISO 9660; Unix has UFS, FFS; Windows has FAT, FAT32, NTFS as well as floppy, CD, DVD Blu-ray, Linux has more than 130 types, with extended file system ext3 and ext4 leading; plus distributed file systems, etc.)
 - New ones still arriving ZFS, GoogleFS, Oracle ASM, FUSE





File-System Operations

- We have system calls at the API level, but how do we implement their functions?
 - On-disk and in-memory structures
- Boot control block contains info needed by system to boot OS from that volume
 - Needed if volume contains OS, usually first block of volume
- Volume control block (superblock, master file table) contains volume details
 - Total # of blocks, # of free blocks, block size, free block pointers or array
 - Directory structure organizes the files
 - Names and inode numbers, master file table



File-System Implementation (Cont.)

- Per-file File Control Block (FCB) contains many details about the file
 - typically inode number, permissions, size, dates
 - NFTS stores into in master file table using relational DB structures

file permissions
file dates (create, access, write)
file owner, group, ACL
file size
file data blocks or pointers to file data blocks



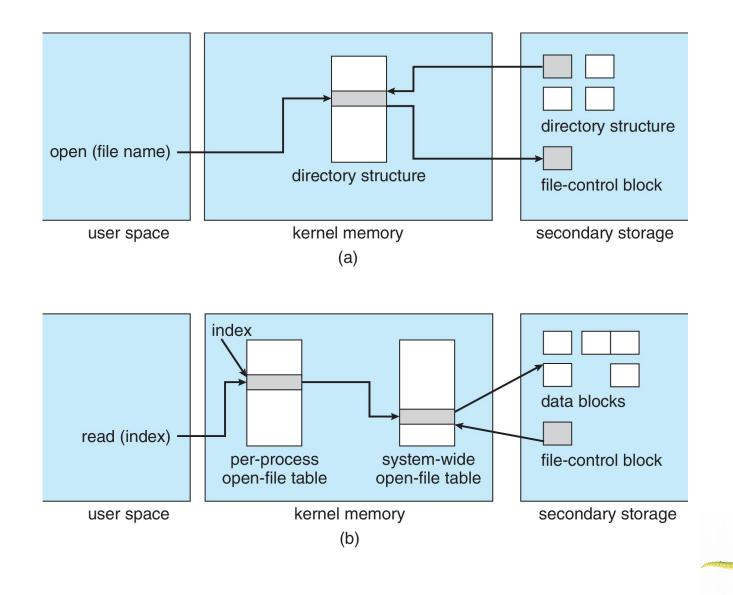


In-Memory File System Structures

- Mount table storing file system mounts, mount points, file system types
- system-wide open-file table contains a copy of the FCB of each file and other info
- per-process open-file table contains pointers to appropriate entries in system-wide open-file table as well as other info
- The following figure illustrates the necessary file system structures provided by the operating systems
- Figure 12-3(a) refers to opening a file
- Figure 12-3(b) refers to reading a file
- Plus buffers hold data blocks from secondary storage
- Open returns a file handle for subsequent use
- Data from read eventually copied to specified user process memory address



In-Memory File System Structures



Operating System Concepts – 10th Edition

Silberschatz, Galvin and Gagne ©2018



Directory Implementation

Linear list of file names with pointer to the data blocks

- Simple to program
- Time-consuming to execute
 - Linear search time
 - Could keep ordered alphabetically via linked list or use B+ tree
- Hash Table linear list with hash data structure
 - Decreases directory search time
 - Collisions situations where two file names hash to the same location
 - Only good if entries are fixed size, or use chained-overflow method





- An allocation method refers to how disk blocks are allocated for files:
- Contiguous allocation each file occupies set of contiguous blocks
 - Best performance in most cases
 - Simple only starting location (block #) and length (number of blocks) are required
 - Problems include finding space for file, knowing file size, external fragmentation, need for compaction off-line (downtime) or on-line





Contiguous Allocation

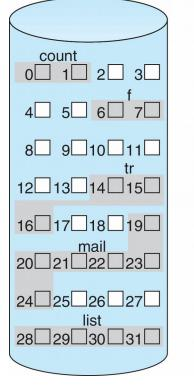
Mapping from logical to physical

LA/512

Q

R

Block to be accessed = Q + starting address Displacement into block = R



directory				
file	start	length		
count	0	2		
tr	14	3		
mail	19	6		
list	28	4		
f	6	2		





Extent-Based Systems

- Many newer file systems (i.e., Veritas File System) use a modified contiguous allocation scheme
- Extent-based file systems allocate disk blocks in extents
 - An extent is a contiguous block of disks
 - Extents are allocated for file allocation
 - A file consists of one or more extents





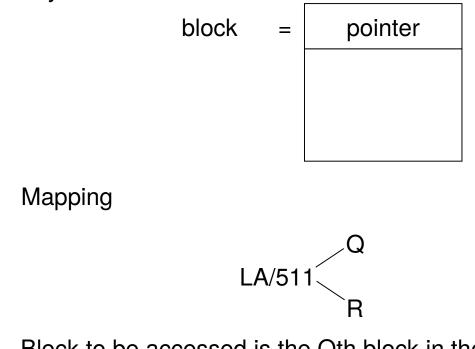
Linked allocation – each file a linked list of blocks

- File ends at nil pointer
- No external fragmentation
- Each block contains pointer to next block
- No compaction, external fragmentation
- Free space management system called when new block needed
- Improve efficiency by clustering blocks into groups but increases internal fragmentation
- Reliability can be a problem
- Locating a block can take many I/Os and disk seeks



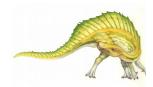


Each file is a linked list of disk blocks: blocks may be scattered anywhere on the disk



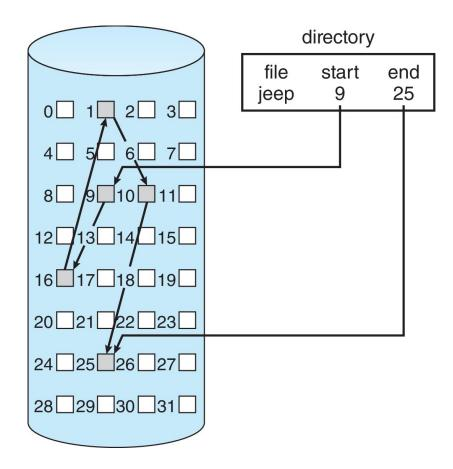
Block to be accessed is the Qth block in the linked chain of blocks representing the file.

Displacement into block = R + 1





Linked Allocation



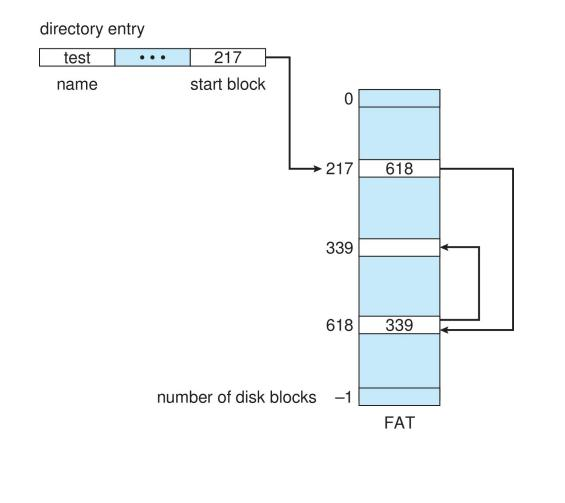


Operating System Concepts – 10th Edition

Silberschatz, Galvin and Gagne ©2018



File-Allocation Table



Operating System Concepts – 10th Edition

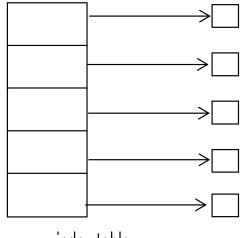


Allocation Methods - Indexed

Indexed allocation

Each file has its own index block(s) of pointers to its data blocks

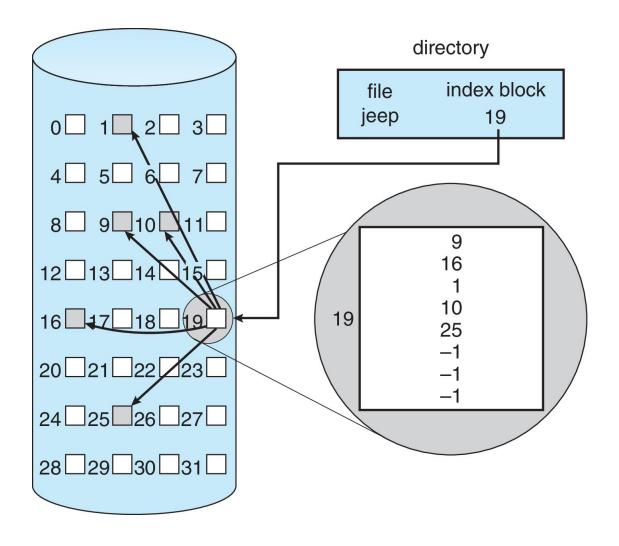
Logical view







Example of Indexed Allocation

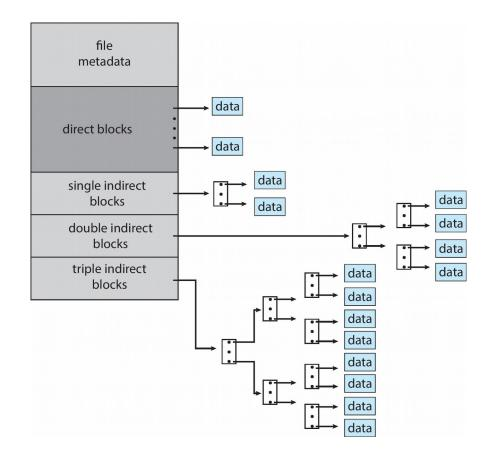


Silberschatz, Galvin and Gagne ©2018

Operating System Concepts – 10th Edition



4K bytes per block, 32-bit addresses



More index blocks than can be addressed with 32-bit file pointer



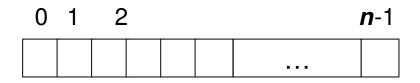
- Best method depends on file access type
 - Contiguous great for sequential and random
- Linked good for sequential, not random
- Declare access type at creation -> select either contiguous or linked
- Indexed more complex
 - Single block access could require 2 index block reads then data block read
 - Clustering can help improve throughput, reduce CPU overhead
- For NVM, no disk head so different algorithms and optimizations needed
 - Using old algorithm uses many CPU cycles trying to avoid nonexistent head movement
 - With NVM goal is to reduce CPU cycles and overall path needed for I/O





Free-Space Management

- File system maintains free-space list to track available blocks/clusters
 - (Using term "block" for simplicity)
- Bit vector or bit map (*n* blocks)



bit[
$$i$$
] = \exists 1 \Rightarrow block[i] free
0 \Rightarrow block[i] occupied

Block number calculation

(number of bits per word) * (number of 0-value words) + offset of first 1 bit

CPUs have instructions to return offset within word of first "1" bit



- Bit map requires extra space
 - Example:

block size = $4KB = 2^{12}$ bytes disk size = 2^{40} bytes (1 terabyte) $n = 2^{40}/2^{12} = 2^{28}$ bits (or 32MB) if clusters of 4 blocks -> 8MB of memory

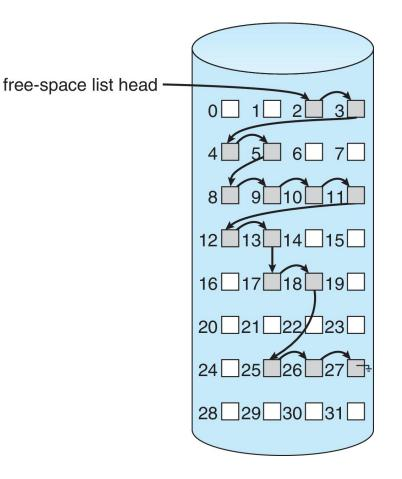
Easy to get contiguous files





Linked Free Space List on Disk

- Linked list (free list)
 - Cannot get contiguous space easily
 - No waste of space
 - No need to traverse the entire list (if # free blocks recorded)







Free-Space Management (Cont.)

Grouping

- Modify linked list to store address of next *n-1* free blocks in first free block, plus a pointer to next block that contains free-blockpointers (like this one)
- Counting
 - Because space is frequently contiguously used and freed, with contiguous-allocation allocation, extents, or clustering
 - Keep address of first free block and count of following free blocks
 - Free space list then has entries containing addresses and counts



Free-Space Management (Cont.)

- Space Maps
 - Used in ZFS
 - Consider meta-data I/O on very large file systems
 - Full data structures like bit maps couldn't fit in memory -> thousands of I/Os
 - Divides device space into metaslab units and manages metaslabs
 - Given volume can contain hundreds of metaslabs
 - Each metaslab has associated space map
 - Uses counting algorithm
 - But records to log file rather than file system
 - Log of all block activity, in time order, in counting format
 - Metaslab activity -> load space map into memory in balanced-tree structure, indexed by offset
 - Replay log into that structure
 - Combine contiguous free blocks into single entry





- HDDS overwrite in place so need only free list
- Blocks not treated specially when freed
 - Keeps its data but without any file pointers to it, until overwritten
- Storage devices not allowing overwrite (like NVM) suffer badly with same algorithm
 - Must be erased before written, erases made in large chunks (blocks, composed of pages) and are slow
 - TRIM is a newer mechanism for the file system to inform the NVM storage device that a page is free
 - Can be garbage collected or if block is free, now block can be erased





- Efficiency dependent on:
 - Disk allocation and directory algorithms
 - Types of data kept in file's directory entry
 - Pre-allocation or as-needed allocation of metadata structures
 - Fixed-size or varying-size data structures





Performance

- Keeping data and metadata close together
- Buffer cache separate section of main memory for frequently used blocks
- Synchronous writes sometimes requested by apps or needed by OS
 - No buffering / caching writes must hit disk before acknowledgement
 - Asynchronous writes more common, buffer-able, faster
- Free-behind and read-ahead techniques to optimize sequential access
- Reads frequently slower than writes

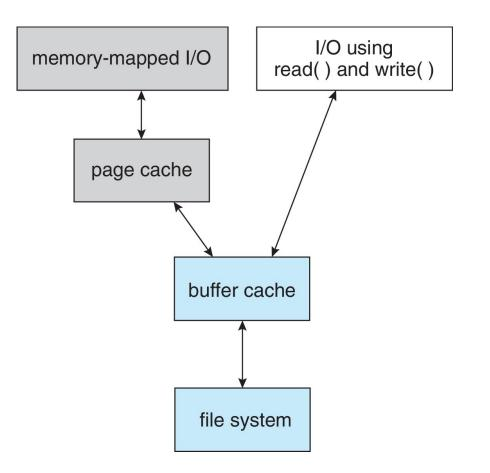




- A page cache caches pages rather than disk blocks using virtual memory techniques and addresses
- Memory-mapped I/O uses a page cache
- Routine I/O through the file system uses the buffer (disk) cache
 - This leads to the following figure









Operating System Concepts – 10th Edition

Silberschatz, Galvin and Gagne ©2018

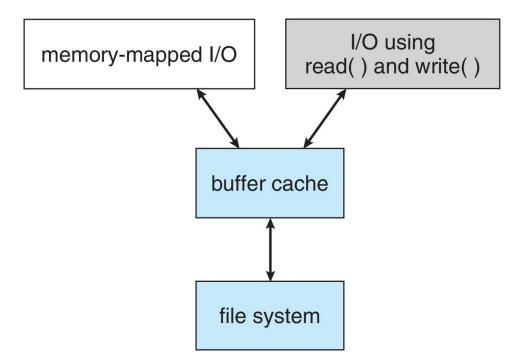


Unified Buffer Cache

- A unified buffer cache uses the same page cache to cache both memory-mapped pages and ordinary file system I/O to avoid double caching
- But which caches get priority, and what replacement algorithms to use?









Operating System Concepts – 10th Edition



- Consistency checking compares data in directory structure with data blocks on disk, and tries to fix inconsistencies
 - Can be slow and sometimes fails
- Use system programs to back up data from disk to another storage device (magnetic tape, other magnetic disk, optical)
- Recover lost file or disk by **restoring** data from backup





Log Structured File Systems

- Log structured (or journaling) file systems record each metadata update to the file system as a transaction
- All transactions are written to a log
 - A transaction is considered committed once it is written to the log (sequentially)
 - Sometimes to a separate device or section of disk
 - However, the file system may not yet be updated
 - The transactions in the log are asynchronously written to the file system structures
 - When the file system structures are modified, the transaction is removed from the log
- If the file system crashes, all remaining transactions in the log must still be performed
- Faster recovery from crash, removes chance of inconsistency of metadata



Silberschatz, Galvin and Gagne ©2018

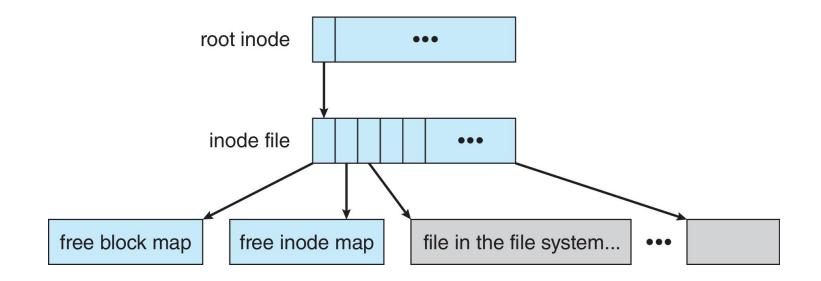


Example: WAFL File System

- Used on Network Appliance "Filers" distributed file system appliances
- "Write-anywhere file layout"
- Serves up NFS, CIFS, http, ftp
- Random I/O optimized, write optimized
 - NVRAM for write caching
- Similar to Berkeley Fast File System, with extensive modifications



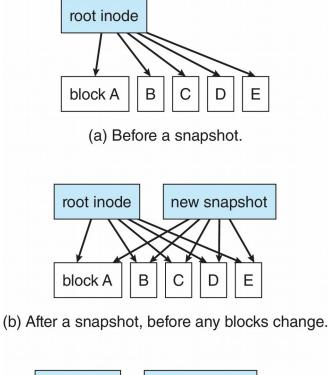


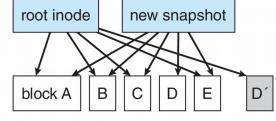






Snapshots in WAFL





(c) After block D has changed to D'.



Operating System Concepts – 10th Edition

Silberschatz, Galvin and Gagne ©2018



The Apple File System

In 2017, Apple, Inc., released a new file system to replace its 30-year-old HFS+ file system. HFS+ had been stretched to add many new features, but as usual, this process added complexity, along with lines of code, and made adding more features more difficult. Starting from scratch on a blank page allows a design to start with current technologies and methodologies and provide the exact set of features needed.

Apple File System (APFS) is a good example of such a design. Its goal is to run on all current Apple devices, from the Apple Watch through the iPhone to the Mac computers. Creating a file system that works in watchOS, I/Os, tvOS, and macOS is certainly a challenge. APFS is feature-rich, including 64-bit pointers, clones for files and directories, snapshots, space sharing, fast directory sizing, atomic safe-save primitives, copy-on-write design, encryption (single- and multi-key), and I/O coalescing. It understands NVM as well as HDD storage.

Most of these features we've discussed, but there are a few new concepts worth exploring. **Space sharing** is a ZFS-like feature in which storage is available as one or more large free spaces (**containers**) from which file systems can draw allocations (allowing APFS-formatted volumes to grow and shrink). **Fast directory sizing** provides quick used-space calculation and updating. **Atomic safe-save** is a primitive (available via API, not via file-system commands) that performs renames of files, bundles of files, and directories as single atomic operations. I/O coalescing is an optimization for NVM devices in which several small writes are gathered together into a large write to optimize write performance.

Apple chose not to implement RAID as part of the new APFS, instead depending on the existing Apple RAID volume mechanism for software RAID. APFS is also compatible with HFS+, allowing easy conversion for existing deployments.



Silberschatz, Galvin and Gagne ©2018

End of Chapter 14

